

serilor®HR

High resistance squeegee



serilor®HR is a special polyurethane blade with exceptional combined resistance to chemicals and abrasion. It was developed to withstand the toughest applications in screen printing and to have a long shelf life in most environments.

serilor®HR blades are manufactured with a centrifugation process to avoid bubbles and craters in the material and to bring optimal homogeneity to the compound, even at the core of the material and after grinding. Our exclusive computer controlled casting process guarantees batch to batch consistency.

ADVANTAGES:

- Maximum resistance to chemicals
- Maximum resistance to abrasion
- High environment stability (temperature, humidity)
- Sharpens well
- Individual package protects from light and dust
- Individual batch and reference ink jet marking on blade
- High test inspection for aspect defects

APPLICATIONS:

- Graphics multi-purpose
- Graphics specialities (electronics, industrial....)
- Object / Container printing
- · Automated textile printing
- Manual or automatic equipment use

Marking: serilor®HR[1 or 3 or 5] length X width X thickness Profile hardness [batch N°] MADE IN FRANCE

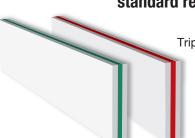
serilor®HR1 - Mono layer standard references

soft 65shA white

- medium 75shA white
- hard 85shA white

60,70,80,90 and other durometers are available as specials

serilor®HR3 - Triple layer standard references



Triple medium (75/90/75shA) white/Green/white

Triple soft (65/90/65shA) white/Red/white

Standard dimensions: 50 x 09mm / 2"x 3/8"

SPECIFICATIONS		TOLERANCES	
Length	3660 mm / 12 ft	≥ 3640 mm	
Width	< 50 mm (2")	± 1 mm	
	≥ 50 mm	+ 1 / -2 mm	
Thickness	4-12mm	± 0.4mm	
Hardness	60 to 95 shA	± 3 shA No more than 2shA between the 2 sides of a squeegee	

Recommended when high speed automatic printing equipment is used, **serilor®HR3** has a 90shA hard center layer for support, ideal for fine lines and halftone printing. Using Triple durometer squeegees will extend your squeegee life, help prevent dot gain, and generate immediate savings on ink and other consumable through better control of the squeegee pressure.

Standard profiles:

P0: Straight square edge

P1: Double bevel + flat land 60° angle + 1mm flat (±0,5mm)

P2: Single bevel + flat land 45° angle + 1mm flat (±0,5mm)

P3: Round bevel

P5: Double bevel (V type)

P6: Single bevel 45° angle

D: «Diamond» square profile










serilor®HR5 - Anti-vibrations blade

5 layers of soft and hard high resistance polyurethane offer both rigidity for precision printing and softness to absorb vibrations.

Available only in PO profile and standard dimension: 50 x 9.3 mm



serilor®HR5 HM (High modulus) 5 layers 75 / 95 / 55 / 95 / 75 shA Green/White/Yellow/White/Green

serilor®HR5 LM (low modulus) 5 layers 75 / 85 / 65 / 85 / 75 shA White/Blue/Red/Blue/White

INSTRUCTIONS

In general softer grades (65sh) are used for increased ink deposits and high coverage printing. Harder grades (85sh) are used for reduced deposits, notably when printing UV inks for fine texts and higher line counts.

Do not apply excessive pressure on squeegees as this makes your ink deposit heavy, uncontrollable and creates excessive wear. It is recommended that your squeegee slightly exceeds the printed image in size. Make certain to leave significant free space between both ends of your squeegee and the inside of your frame.

Gently insert the squeegee in a machine or hand holder. Use appropriate squeegee thickness to avoid forcing the blade in the holder. If the holder construction allows for it, regularly change the printing side of the squeegee to minimise the effect of bending with speed and pressure. Rotate your squeegee: do not wait until mechanical & chemical wear permanently bends back your blade to replace it by a fresh one and allowing it to relax, flat, for up to 24 hours.

CLEANING

Remove excess of ink with a cardboard or a soft cloth. Wash blade with a cloth saturated with appropriate cleaning chemicals. Avoid the use of aggressive chemicals, in particular ink thinners. Let the squeegee rest and the chemicals evaporate before re-use or sharpening.

SHARPENING

serilor®**HR** squeegee blades can be sharpened by all methods commonly used in the screen printing industry (Fimor offers an extensive range of diamond wheel sharpeners, please contact us for more information).

- Belt grinders
- Wheel sharpeners
- Knife cutting machines

Sharpen dry squeegees only. Never allow a squeegee with solvents to be sharpened and don't wash a hot, freshly sharpened blade with chemicals. Do not try to grind excessive material in one pass.

Precision printing requires a preventive sharpening to accommodate the squeegee edge to the holder shape.

• STORING / SHELF LIFE

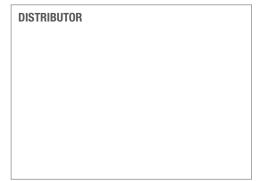
For all medium or long term storage, blades must be kept flat, unrolled, especially prior to use. Store in a dry cool place away from any direct source of light. If the squeegee is exposed to extreme temperature and humidity conditions, its hardness characteristics may be altered.

PHYSICAL AND CHEMICAL SPECIFICATIONS (for 75 shA HR1 grade)

PROPERTIES	Units	Norms	Values
Shore hardness at 20°C	shA	DIN53505	75
Tensile modulus at 100% elongation	MPa	DIN53504	3.0
Tensile modulus at 200% elongation	MPa	DIN53504	4.2
Tensile modulus at 300% elongation	MPa	DIN53504	5.2
Tensile strength	MPa	DIN53504	46.8
Tensile strain at break	%	DIN53504	1350
Tear resistance (non initiated tear)	KN/m	DIN53515	68.3
Tear resistance (initiated tear)	KN/m	DIN53515	27.2
Abrasion loss	mm3	DIN53516	20
DRC (25% of crushing during 22 hours at 70°C)	%	DIN53517	64
Density			1.24
Working temperature	°C		-10/+60
Storage temperature	°C		+15/+25















MADE IN FRANCE

www.fimor-serigraphy.com

FIMOR LE MANS

210 rue du Polygone - F - 72058 - LE MANS Tel: + 33 (0)2 43 40 66 00

Fax: + 33 (0)2 43 40 00 95 email: serilor@fimor.fr

FIMOR NORTH AMERICA

FIMOR CHINA FOSHAN OFFICE

Ph: (+86) -757-2291-6619 email: fimorchina@163.com